

MODELS 8000/8200

CLASSIC STEEL



DOOR FEATURES

Optional Polystyrene Insulation

Can help improve your home's thermal efficiency.

• Model 8200-R-value* of 7.4

Bottom Weather Seal Blocks draft and debris

from entering the garage.



TorqueMaster® Plus Counter Balance System

Contains springs safely inside a steel tube to prevent accidental release of tension that could cause injury nd features anti-drop safety technology.

Wind Load Options



Colonial panel, White finish, Stockton I windows

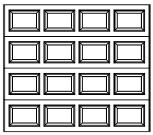


10 Year Limited Warranty



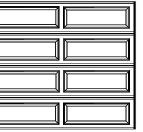
*Wayne Dalton uses a calculated door section R-value for our insulated doors. See website for warranty and wind load details.

Choose Your Style 1



Colonial





Sonoma



Choose Your Color

Painted Finishes (Standard)





Almond



Taupe



Brown

Wood Grain Finishes



Mission Oak



Walnut

Actual colors may vary from brochure due to fluctuations in the printing process. Always request a color sample from your dealer for accurate color matching.



3 **Choose Your Windows**

For Colonial and Sonoma Panels

4h 4h 4h 4			
Cascade I	Cascade II	Cathedral I	Cathedral II
Clear I	Clear II	Prairie I	Prairie II
11 A 12			
Sherwood I	Sherwood II	Stockbridge II	Stockton I
==== ===			
Stockton II	Arched Stockton	Waterton I	Waterton II
Williamsburg I	Williamsburg II	Arched Stockton Double (For double car doors)	
Arched Stockton Single	(For double car doors)		
For Ranch Panels			
422h 422h			
Cascade II	Cathedral II	Clear II	Prairie II
		- · · · ·	

Sherwood II

Waterton II

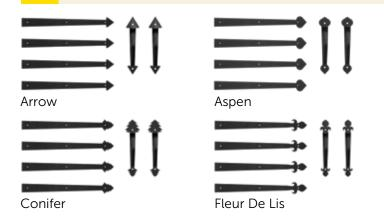
 \leftrightarrow



Williamsburg II

Arched Stockton Single (For double car doors)

Decorative hardware is available, see your dealer or visit our website at wayne-dalton.com for details. **Choose Your Decorative Hardware**





Stockton II

for details.

Arched Stockton Double (For double car doors)

Not all windows available in all areas. Windows shown are typical of an 8' wide door and placement may vary by panel design. Consult your dealer



Arched Stockton

Spear



Garage Door Design Center

To see this door on your home, visit **wayne-dalton.com**, or download our app, and try our Garage Door Design Center. Upload a photo of your home and experiment with panel designs, color options, window styles and decorative hardware designs. Instant curb appeal awaits you with just a click of your mouse.



2501 S. State Hwy. 121 Bus., Ste 200 Lewisville, TX 75067

wayne-dalton.com



© 2023 Wayne Dalton, a Division of Overhead Door Corporation. Consistent with our policy of continuing product improvement, we reserve the right to change product specifications without notice or obligation. Item W900-1244 03/23

DISTRIBUTED BY: